

Designer Finished Homes

SUITE 809

1,280 SQ. FT. - MODEL 26





Designer Finished Homes **SUITE 809**1,280 SQ. FT. - MODEL 26

Our award-winning Interior Design Team has hand selected all of the show-stopping features and finishes in this unique eQ Designer Finished Home. Your future home boasts a harmonious blend of the finest interior appointments, all designed to enrich your life.





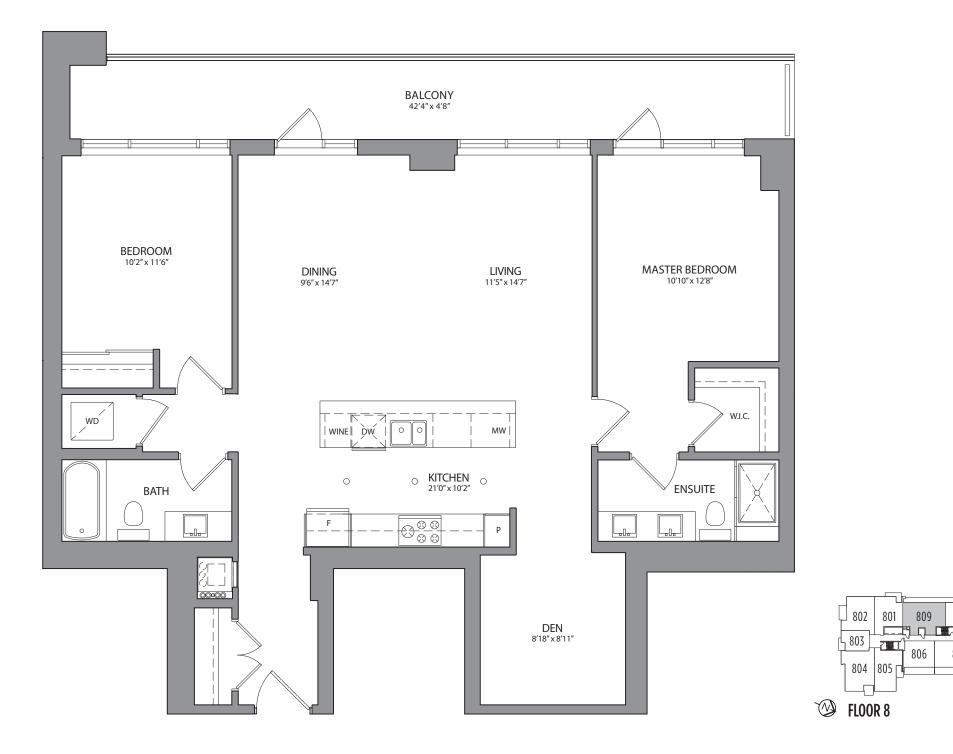
Designer Finished Homes

SUITE 809

1,280 SQ. FT.
WITH 213 SQ. FT. BALCONY
MODEL 26



All drawings are artist's concept and may vary slightly from the final product. Actual usable floorspace may vary from stated area, and square footage has been calculated based on usable living space according to the TARION rules and does not include garage or unfurnished basement areas. Drawings may show optional features which may not be included in the base price. Bulkheads & box outs may be required as chases for plumbing & mechanical. Garage main door location, if applicable, may vary subject to grade. Specifications subject to change without notice. Manufacturers' images are shown and may differ from the final product. E. & O.E. September 2020.















OUR COMMUNITY



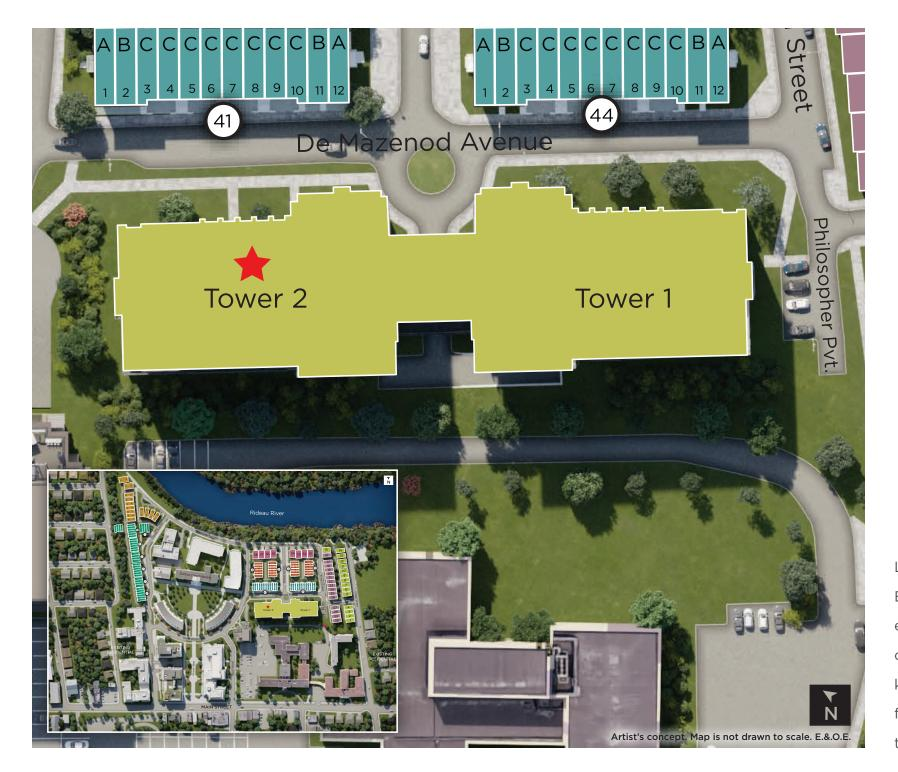












Luxury meets modern sophistication in Suite 809. Experience a fusion of elegant design with highend, brand-name appointments such as Silestone countertops, sleek Moen fixtures, custom-designed kitchen cabinetry, exquisite engineered hardwood floors, top-of-the-line appliances. Welcome home to the refined living of Suite 809 at Greystone Village.

INTERIOR



HARDWOOD FLOORING Torlys Coastal Villa Oak HCU66227

1

INTERIOR PAINT Sherwin Williams - Repose Grey

2

INTERIOR DOOR HARDWARE
Erie Lever Handles Brushed Chrome

3

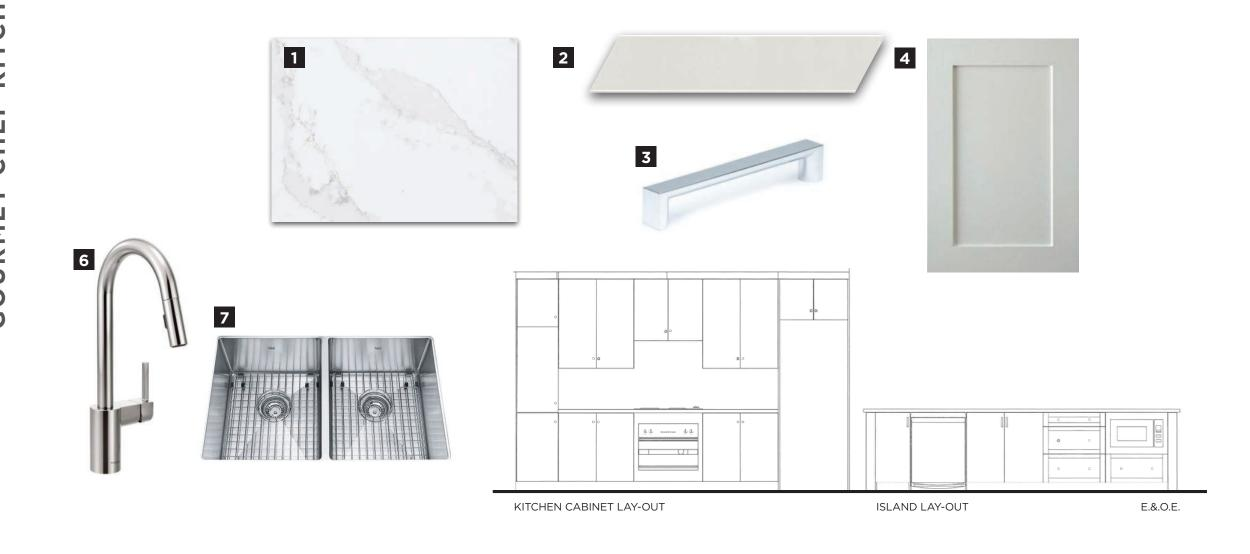
TRIM PACKAGE 2828-9 Baseboard, L3513-9 Casing & 4086-9 Shoe

4

INTERIOR DOORS
Madison Interior
Doors

5

GOURMET KITCHEN



2 3 4 5 6 1 COUNTERTOP **BACKSPLASH CABINETRY** KITCHEN SINK **DOOR PULL** KITCHEN FAUCET Olympia 2x9 Colour & Shaker Silestone 64160-4PC Moen Align Single Kindred Quartz - Eternal Dimension Collection -Thermofoil Hole Pull Down KCUD30-9-10BG Chevron - Dove Grey Gloss 151 - White Calacatta Gold Chrome - 7565

N N N Om 0 Σ S

APPLIANCES

1



5

4





6



4

7



8





E.&.O.E.

HOOD FAN Faber CRIS30SSH300

3

2

COOKTOP AEG 75040GM-M-F 3 WALL OVEN AEG B3007H-B

MICROWAVE Panasonic NNST775S c/w NNTK722S Trim Kit **DISHWASHER** Blomberg DW51600FBI

5

WINE FRIDGE Silhouette Tuscany - DW-C031D1BSSPR

6

7 Liebherr CS 1400R-IM

REFRIGERATOR

8

WASHER & DRYER Blomberg WM772200Q Washer & Blomberg DV17600W Dryer

MAIN BATH



1	2	3	4	5	6	7	8	9
COUNTERTOP	SHOWER WALL TILE	FLOORING	CABINETRY	VANITY SINK	DOOR PULL	TOILET	VANITY	TUB/SHOWER
Silestone	Ceratec Mirage	Euro 12x24	Shaker	American	64160-4PC	American	FAUCET	FIXTURE
Quartz -	8x24 Horizontal	Pasha Nexus -	Thermofoil 151	Standard		Standard	Moen Method	Moen Method Posi-
Grey Expo	Stacked Pattern -	Ice	- White	Studio		Studio Dual	Single Hole	Temp Chrome Tub/
	Glossy White			0614.000		Flush	Chrome - 6810	Shower - T62803

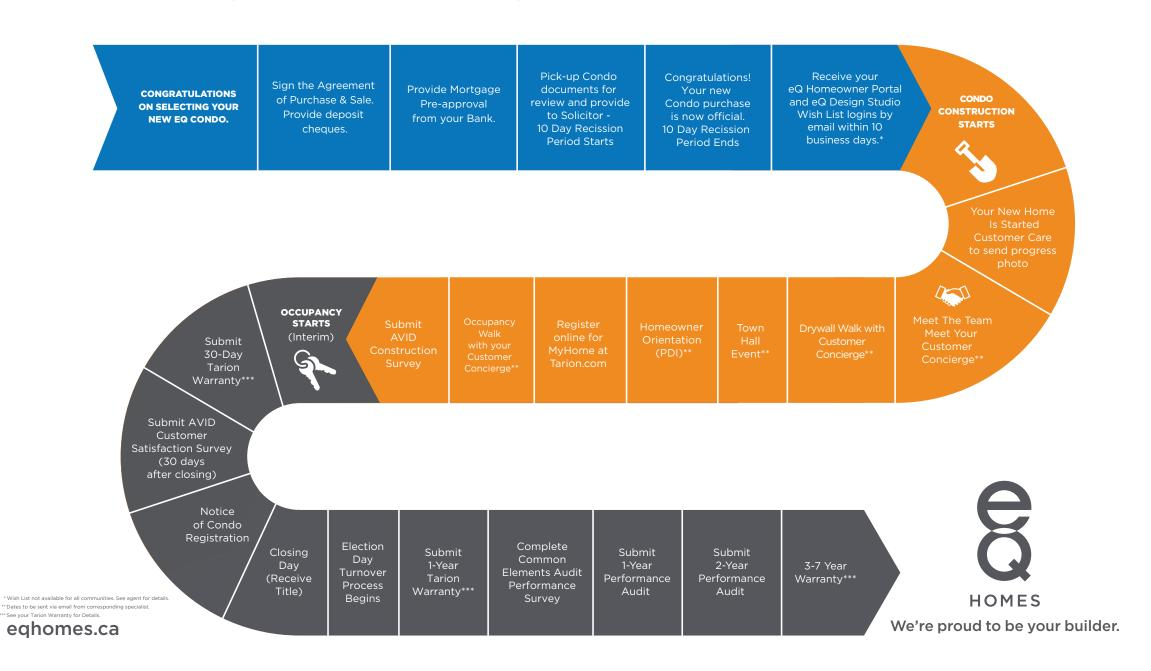
ENSUITE



1	2	3	4	5	6	7	8	9	10
COUNTERTOP Silestone Quartz - Grey Expo	SHOWER WALL TILE Ceratec Mirage 8x24 Horizontal Stacked Pattern - Glossy White	ENSUITE SHOWER FLOOR Maax B3	FLOORING Ceratec Paros 12x24- 1/3 Offset Pattern - Taupe	CABINETRY Shaker Thermofoil 151 - White	VANITY SINK American Standard Studio 0614.000	DOOR PULL 64160-4PC	TOILET American Standard Studio Dual Flush	VANITY FAUCET Moen Method Single Hole Chrome - 6810	TUB/SHOWER FIXTURE Moen Method Posi- Temp Chrome Shower with Moen Engage 26100EP -T62803

The eQ Designer Finished Condo Buyer's Journey.

Enduring Quality. It starts with the design of your eQ Home and continues throughout the entire home buying process. We will be by your side, step by step, answering your questions - before, during and after construction. Because the qualities of confidence and peace of mind should endure longest of all



223 MAIN STREET, OTTAWA, ON K1S 1C5

TEL: 613-569-3043

EMAIL: sales@greystonevillage.ca



All drawings are artist's concept and may vary slightly from the final product. Actual usable floorspace may vary from stated area, and square footage has been calculated based on usable living space according to the TARION rules and does not include garage or unfurnished basement areas. Drawings may show optional features which may not be included in the base price. Bulkheads & box outs may be required as chases for plumbing & mechanical. Garage main door location, if applicable, may vary subject to grade. In an ongoing review of homeowner's needs, changes may have been incorporated into our "New Home Features" and construction techniques. Specifications subject to change without notice. Manufacturers' images are shown and may differ from the final product. E. & O.E. September 2020.